




# **Charlie Crist, Governor George Sheldon, Secretary**

#### **Juvenile Sexual Offender Data Review**

Gabriel Myers Work Group 3/25/2010 Ft Myers, Florida

Mission: Protect the Vulnerable, Promote Strong and Economic Self-Sufficient Families, and Advance Personal and Family Recovery and Resiliency.

## Introduction



#### Assignment

 Review a listing of juvenile sexual offenders in an effort to determine their contact/case history with the Department


#### Data Collection

The Florida Department of Law Enforcement provided the Department with a listing of 99 names. The listing was then checked against records housed in the Florida Safe Families Network (FSFN)

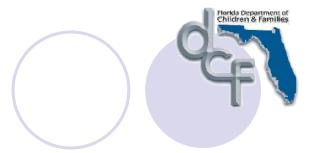
#### Problems

- Name and date of birth matching
- One child with many cases
- One child with many cases and many roles

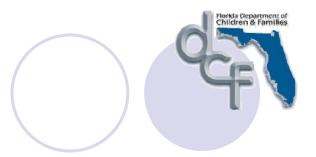
### Context



- In 2009 the Department received 163,930 abuse reports involving approximately 250,000 children
  - 19% resulted in a most serious finding of Verified
  - 27% resulted in a most serious finding of Some Indicators
  - 046% resulted in a most serious finding of No Indicators
  - 08% resulted in a most serious finding of Other (duplicate case, no contact made, ect...)



- 99 names provided by the Florida Department of Law Enforcement (FDLE)
  - 080 names returned a Florida Safe Families Network (FSFN) Person Identification Number
    - 62 names returned specific allegations of abuse/abandonment/neglect

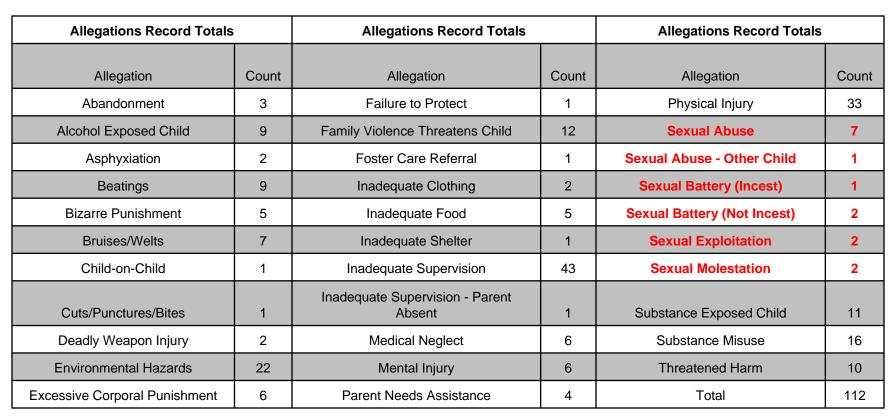


- 62 names with specific allegations of abuse/abandonment/neglect
  - 225 total investigations
    - 197 In-Home
    - 28 Institutional

3/25/2010


5

- 225 investigations
  - 234 specific allegations









- 234 specific allegations
  - ○224 findings
    - 51 individual children

Allegation Finding	Total		
No Indicator (42 children)	128 (57%)		
Some Indicator (23 children)	48 (21%)		
Verified (23 children)	48 (21%)		
Total	224		

3/25/2010 7





- Removals
  - ○20 children
  - 45 removals
  - Average removal duration of 333 days
  - 3 children currently in care
    - 2 adoption eligible
    - 1 independent living

Allegations in Removal Cases						
Abandonment	3					
Alcohol Exposed Child	1					
Beatings	1					
Deadly Weapon Injury	1					
Environmental Hazards	2					
Inadequate Supervision	5					
Parent Needs Assistance	2					
Physical Injury	1					
Substance Exposed Child	2					
Substance Misuse	2					
Threatened Harm	1					
Blank	24					
Total	45					

## Sexual Abuse Data Overview

- 10 children
- 9 victims
- 1 perpetrator

- 15 cases
- 14 victims
- 1 perpetrator
  - 4 No Indicators (26%)
  - 8 Some Indicator (53%)
  - 3 Verified (20%)

Child	Sexual Abuse	Sexual Abuse Other Child	Sexual Battery (Incest)	Sexual Battery (Not Incest)	Sexual Exploitation	Sexual Molestation	Total
1 (perpetrator)	1 (SI)	0	0	0	0	0	1
2	0	0	1 (V)	0	2 (SI, NI)	1 (NI)	4
3	1 (NI)	0	0	0	0	0	1
4	1 (NI)	0	0	1 (SI)	0	0	2
5	0	0	0	1 (SI)	0	0	1
6	1 (SI)	1 (SI)	0	0	0	0	2
7	1 (V)	0	0	0	0	0	1
8	0	0	0	0	0	1 (V)	1
9	1 (SI)	0	0	0	0	0	1
10	1 (SI)	0	0	0	0	0	1
Total	7	1	1	2	2	2	15




## Sexual Abuse Data Overview



- Removals
  - 1 child
  - 2 removals
  - Average removal duration of 481 days

# **Key Findings**



- A sizable of percentage of juvenile sexual offenders on the list provided by FDLE had multiple contacts the Department
- The majority of the abuse allegation received by the Department for these children were nonsexual in nature
- When allegations related to a sexual offenses were received support for the allegation was found at a higher percentage than that of your standard abuse report